# RETAIL GRADING Workbook



Activity – Condition Factors Exercise	. 3
Discussion – Condition Standards	. 4
Activity – Quality Factors Exercise	. 5
Activity – Brand Identification Exercise	. 6
Activity – Table Grading Exercise: Station 1	. 7
Activity – Table Grading Exercise: Station 2	. 8
Activity – Table Grading Exercise: Station 3	. 9
Activity – Table Grading Exercise: Station 4	10

## WORKSHOP OBJECTIVES

By the end of this workshop, you will be able to:

- 1) Explain the benefits of grading
- 2) Inspect condition and factors that affect condition
- 3) Examine quality and factors that affect quality
- 4) Apply knowledge, grade cloth, and defend judgements




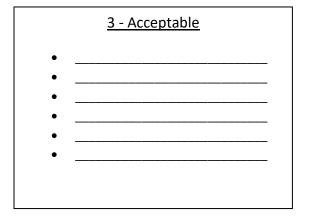
## ACTIVITY - CONDITION FACTORS EXERCISE

## **Objective:**

• Examine condition and the factors that affect condition

**Instructions:** Work in groups to identify the description of each condition category (Like New, Normal, and Acceptable). Write your notes below.





Notes:



#### DISCUSSION - CONDITION STANDARDS

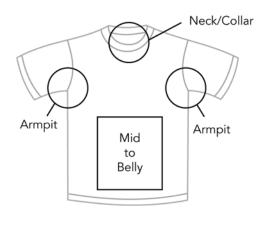
## **Objective:**

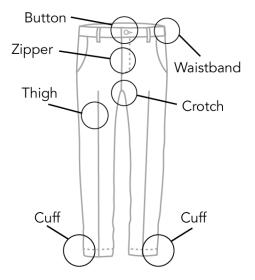
• Examine condition and the factors that affect condition

**Instructions:** Listen to the discussion around condition factors. Take notes regarding the following condition standards.

## **Condition Standards**

- \*Holes, rips, or tears
- \*Stains or strong odors
- \*Snags, pilling, and balling
- \*Elastic waistbands (for wear)
- \*Fraying
- \*Missing or broken pieces
- No wet garments (place in trash)
- Inside of bathing suits and underwear





Notes:

## ACTIVITY – QUALITY FACTORS EXERCISE

# **Objective:**

• Examine quality and the factors that affect quality

Instructions: Work in groups; rotate through two stations to evaluate quality indicators.

Fabric/Construction (includes structure)	Finish/Embellishments
<ul> <li>Look for following characteristics:</li> <li>Garment fabric</li> <li>Stitches per inch</li> <li>Stray threads</li> <li>Tailoring/fit</li> </ul>	<ul> <li>Look for following characteristics:</li> <li>Seams/hems (finished/unfinished)</li> <li>Patterns matching at seams</li> <li>Fasteners (buttons/zippers)</li> <li>Sewn in or silk screen branding</li> <li>Buttons (number and material)</li> <li>Decorative elements</li> </ul>

Fabric/Construction Station	Grade	Finish/Embellishments Station Gra	
Example: Men's pants		Example: Women's blouse	
Silk, tight stitching, full lining	A	Cheap sequins, pattern does not line up, plastic buttons	С

Fabric/Construction Station	Grade	Finish/Embellishments Station	Grade
Garment A:		Garment A:	
Garment B:		Garment B:	
Garment C:		Garment C:	
Garment D:		Garment D:	



## ACTIVITY - BRAND IDENTIFICATION EXERCISE

# **Objective:**

• Examine quality and the factors that affect quality

**Instructions:** Work independently to identify the brand quality tier (use **C** for Good, **B** for Better, and **A** for Best). When finished, compare your answers with a partner.

Mossimo
Banana Republic
Juicy Couture
Levi
Old Navy
Lucky
Land's End
Victoria's Secret
Wrangler
Miss Me

\_\_\_\_ Number Correct \_\_\_\_\_ Number Incorrect

What brands do you think could fall into multiple tiers depending on how they are made and where they are sold?

Notes:



# **Objective:**

• Grade cloth and defend judgements

Garment A Description:				
Condition	Reason for Rating	Quality	Reason for Rating	
1 – Like New		A – Best		
2 – Normal		B – Better		
3 – Acceptable		C – Good		
Garment B Descr	iption:			
Condition	Reason for Rating	Quality	Reason for Rating	
1 – Like New		A – Best		
2 – Normal		B – Better		
3 – Acceptable		C – Good		
Garment C Descr	iption:			
Condition	Reason for Rating	Quality	Reason for Rating	
1 – Like New		A – Best		
2 – Normal		B – Better		
3 – Acceptable		C – Good		
Garment D Description:				
Condition	Reason for Rating	Quality	Reason for Rating	
1 – Like New		A – Best		
2 – Normal		B – Better		
3 – Acceptable		C – Good		

Garment A Description:				
Condition	Reason for Rating	Quality	Reason for Rating	
1 – Like New		A – Best		
2 – Normal		B – Better		
3 – Acceptable		C – Good		
Garment B Descr	iption:			
Condition	Reason for Rating	Quality	Reason for Rating	
1 – Like New		A – Best		
2 – Normal		B – Better		
3 – Acceptable		C – Good		
Garment C Descr	iption:			
Condition	Reason for Rating	Quality	Reason for Rating	
1 – Like New		A – Best		
2 – Normal		B – Better		
3 – Acceptable		C – Good		
Garment D Description:				
Condition	Reason for Rating	Quality	Reason for Rating	
1 – Like New		A – Best		
2 – Normal		B – Better		
3 – Acceptable		C – Good		

Garment A Description:				
Condition	Reason for Rating	Quality	Reason for Rating	
1 – Like New		A – Best		
2 – Normal		B – Better		
3 – Acceptable		C – Good		
Garment B Descr	iption:			
Condition	Reason for Rating	Quality	Reason for Rating	
1 – Like New		A – Best		
2 – Normal		B – Better		
3 – Acceptable		C – Good		
Garment C Descr	iption:			
Condition	Reason for Rating	Quality	Reason for Rating	
1 – Like New		A – Best		
2 – Normal		B – Better		
3 – Acceptable		C – Good		
Garment D Description:				
Condition	Reason for Rating	Quality	Reason for Rating	
1 – Like New		A – Best		
2 – Normal		B – Better		
3 – Acceptable		C – Good		

Garment A Description:				
Condition	Reason for Rating	Quality	Reason for Rating	
1 – Like New		A – Best		
2 – Normal		B – Better		
3 – Acceptable		C – Good		
Garment B Descr	iption:			
Condition	Reason for Rating	Quality	Reason for Rating	
1 – Like New		A – Best		
2 – Normal		B – Better		
3 – Acceptable		C – Good		
Garment C Descr	iption:			
Condition	Reason for Rating	Quality	Reason for Rating	
1 – Like New		A – Best		
2 – Normal		B – Better		
3 – Acceptable		C – Good		
Garment D Description:				
Condition	Reason for Rating	Quality	Reason for Rating	
1 – Like New		A – Best		
2 – Normal		B – Better		
3 – Acceptable		C – Good		